Dividing 2 digits by 10




(1) a) The array shows 20 shared between 10



Complete the calculation.

b) The array shows 4 shared between 10



Complete the calculation.

c) Complete the calculation.

Compare answers with a partner.



(2) a) Draw counters to represent 30 on the place value chart.

Tens	Ones	Tenths

Complete the division.

Draw counters to show your answer on the place value chart.

Tens	Ones	Tenths		

b) Draw counters to show 35 on the place value chart.

Tens	Ones	Tenths		
	•			

Complete the division.

Draw counters to show your answer on the place value chart.

Tens	Ones	Tenths		

- c) What do you notice about your answers in parts a) and b)?
- d) Complete the sentence.

When dividing by 10, you move the counters	
place to the	



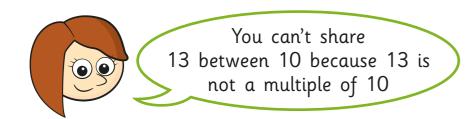




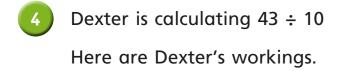


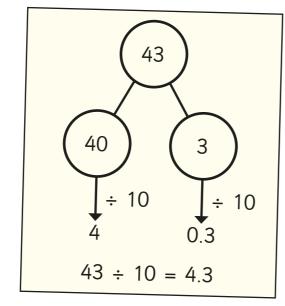


3

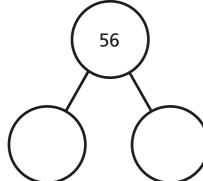


Do you agree with Rosie? ______
Explain your answer.





- a) Talk to a partner about why Dexter's method works.
- b) Use Dexter's method to complete the divisions.



71 ÷ 10 =



Complete the divisions.

6 This Gattegno chart shows the number 37

100	200	300	400	500	600	700	800	900
10	20	30	40	50	60	70	80	90
1	2	3	4	5	6	7	8	9
0.1	0.2	0.3	0.4	0.5	0.6	0.7	0.8	0.9
0.01	0.02	0.03	0.04	0.05	0.06	0.07	0.08	0.09

a)

I need to move
the counters one place
to the left, so $37 \div 10 = 26$



Do you agree with Teddy? _____

Explain your answer.

b) How can you use a Gattegno chart to divide by 10?



